

## THINK BIG! CREATING A VISION FOR THE FUTURE OF TRANSIT IN RHODE ISLAND



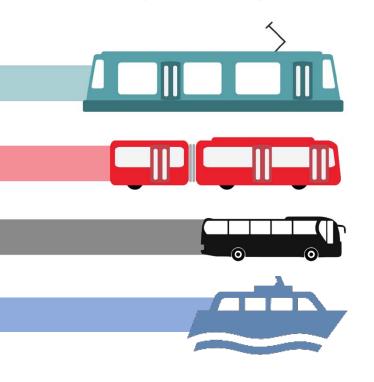








## RHODE ISLAND TRANSIT MASTER PLAN



Transit vision for Rhode Island

Improvements to achieve the vision

Funding opportunities

Policy changes that could facilitate implementation and improve service delivery







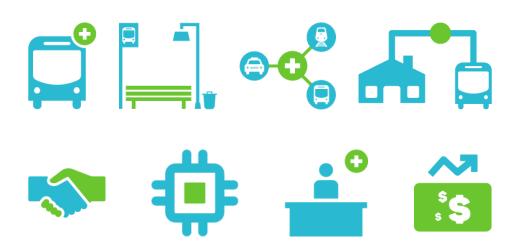


## RHODE ISLAND TRANSIT MASTER PLAN

#### What will be considered?

Starting without boundaries

Let's see where this takes us...











## WHY IS THIS IMPORTANT?

To provide a better quality of life

To help Rhode Island prosper







## HOW TRANSIT HELPS RI PROSPER

#### Makes RI more competitive

"Companies have lists of wants and needs. Transit has shifted from a want to a need."

- Michael Flynn, CEO of the Economic Development Corporation of Utah

Proximity to population center, proximity to international airport, proximity to major highways and arterial roads, and access to transit.

- Site requirements for Amazon's HQ2

#### Attract talent

Mobile young workers prefer places with good transit

### Creates new opportunities for those who already live here

The better RI competes, the more opportunities there will be for everyone



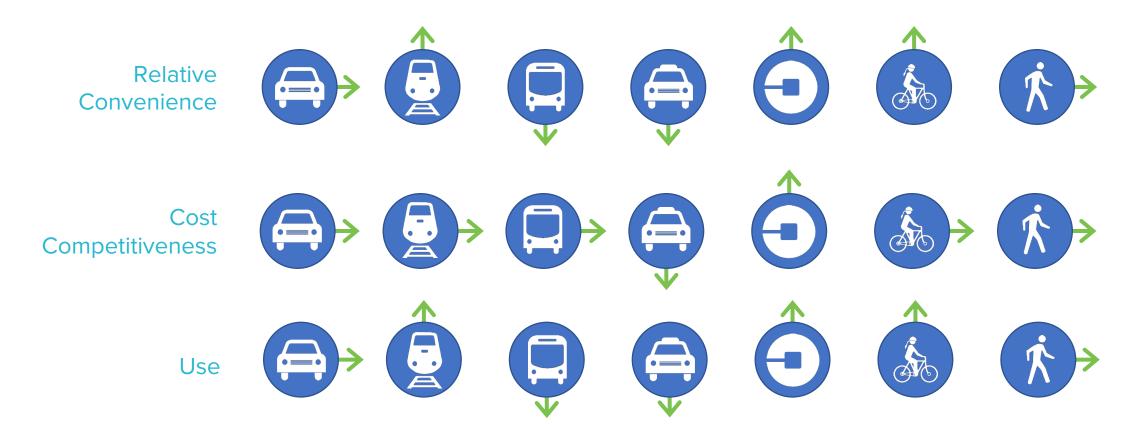






## WHY TRANSIT CAN'T STAY STILL

Transit needs to keep pace in a competitive landscape











## STARTING FROM A GOOD PLACE

History of big bold transformative projects

A strong and vibrant urban core

A transit system that is already very good

Partnerships with the MBTA for rail service

Strong links to Boston











## **EXAMPLES FROM ELSEWHERE**

Seattle

Boulder, CO

Little Rock

Fort Worth

Orange County, CA

Salt Lake City

Denver

Las Vegas

Nashville











## RESULTS: SEATTLE

## TMP completed in 2012 (update in 2015) has:

Grown SDOT transit capacity

Inspired multimodal planning

Guided successful funding initiatives

Advanced nine corridor projects

Enhanced agency partnerships

**Built advocacy** 











## **RESULTS: SEATTLE**

### Projects now underway

2 LRT corridors

1 Streetcar line

7 BRT corridors

Speed and reliability

improvements

Service buy-ups











## **RESULTS: SEATTLE**

## Translated to major transit funding measures

\$50M annually for service buy-ups

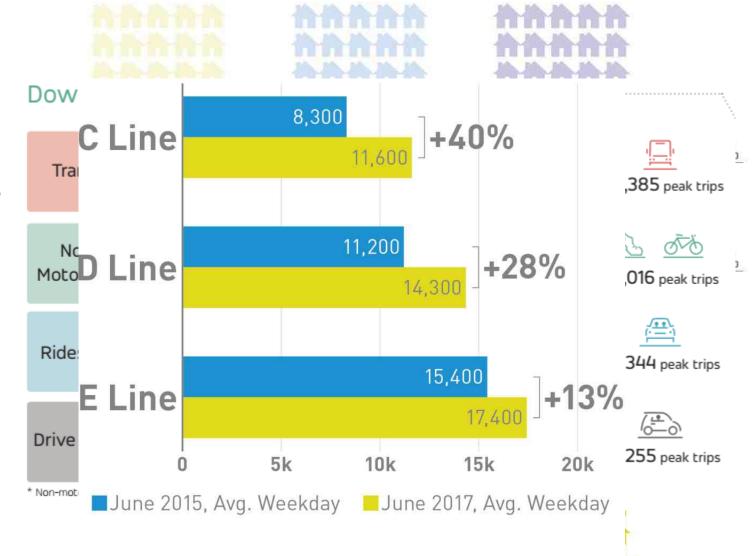
\$4M annually for speed and reliability improvements

\$300M for RapidRide expansion

## One of few cities where transit ridership is increasing

Ridership up 60% since 2002 Center City transit mode share ~50%

#### Percent of Households within a 10-minute walk of 10-minute or better Transit Service







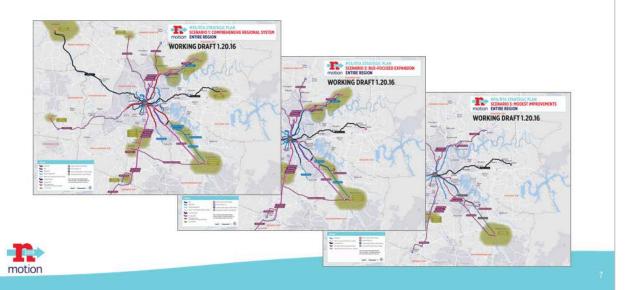




## RESULTS: NASHVILLE

#### **Three Scenarios**

- 1. Comprehensive Regional System
- 2. Bus-Focused Expansion
- 3. Modest Improvements



## Overwhelming support for highest cost scenario:

Four light rail lines (since expanded to five)

**Bus Rapid Transit** 

Major increases in local bus service

Community transit centers

Mobility as a Service pilots

Freeway BRT

Express bus on shoulder

New local services in outlying areas

And more...

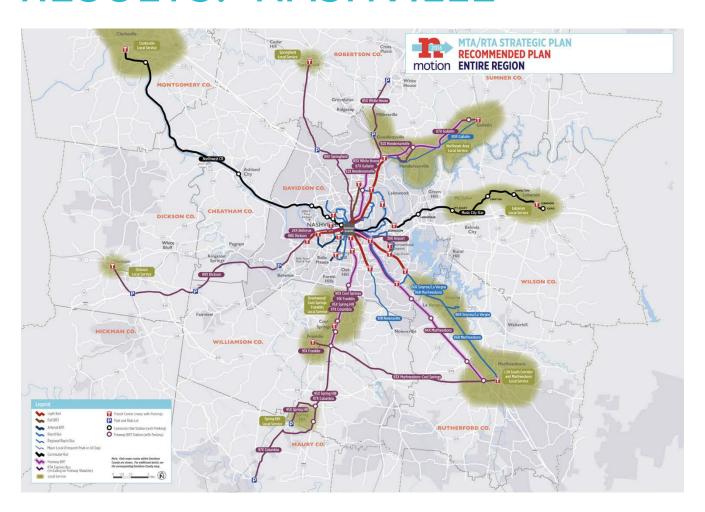








## **RESULTS: NASHVILLE**



\$5.9 billion transit program with associated tax increases going to voters on May 1

Requires significant increases in spending and funding

- Small percentage comes from growth
- Most comes from large increases in per capita spending: from \$67 in 2016 to over \$225









## LESSONS LEARNED

Transit can be a catalyst to a better future

Better quality of life

More jobs

When transit gets better, more people will use it – usually a lot more

The public will support compelling plans

Nashville is currently leading in the polls

Nationwide, 70% of funding initiatives pass



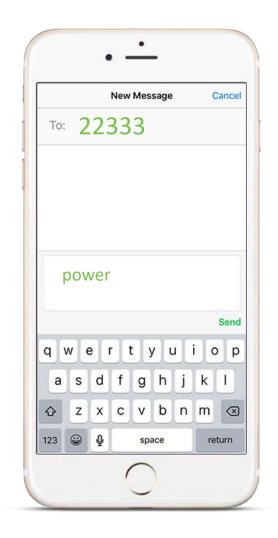






## INSTRUCTIONS FOR POLLING/VOTING

# Text the message POWER to 22333









## WHAT IS YOUR FAVORITE TEAM?

Red Sox

**Patriots** 

Bruins

Celtics

## WHAT ARE OUR BIGGEST CHALLENGES TO THINKING BIG?

**Funding** 

Political leadership

Education/awareness

Public support

Business support

Other

## WHAT DO YOU WANT TRANSIT TO BE MOST?

Convenient

Dependable

Frequent

Safe

**Efficient** 

Affordable

Other

## SHOULD RI USE TRANSIT TO STIMULATE DEVELOPMENT?

Yes 1

Vo 2

Not Sure

3

## HOW IMPORTANT IS TRANSIT TO RI'S QUALITY OF LIFE?

Very Important 1

Important 2

Neutral 3

Not that important 4

Not at all important 5

## HOW IMPORTANT IS TRANSIT TO ECONOMIC DEVELOPMENT?

Very Important Important Neutral Not that important Not at all important